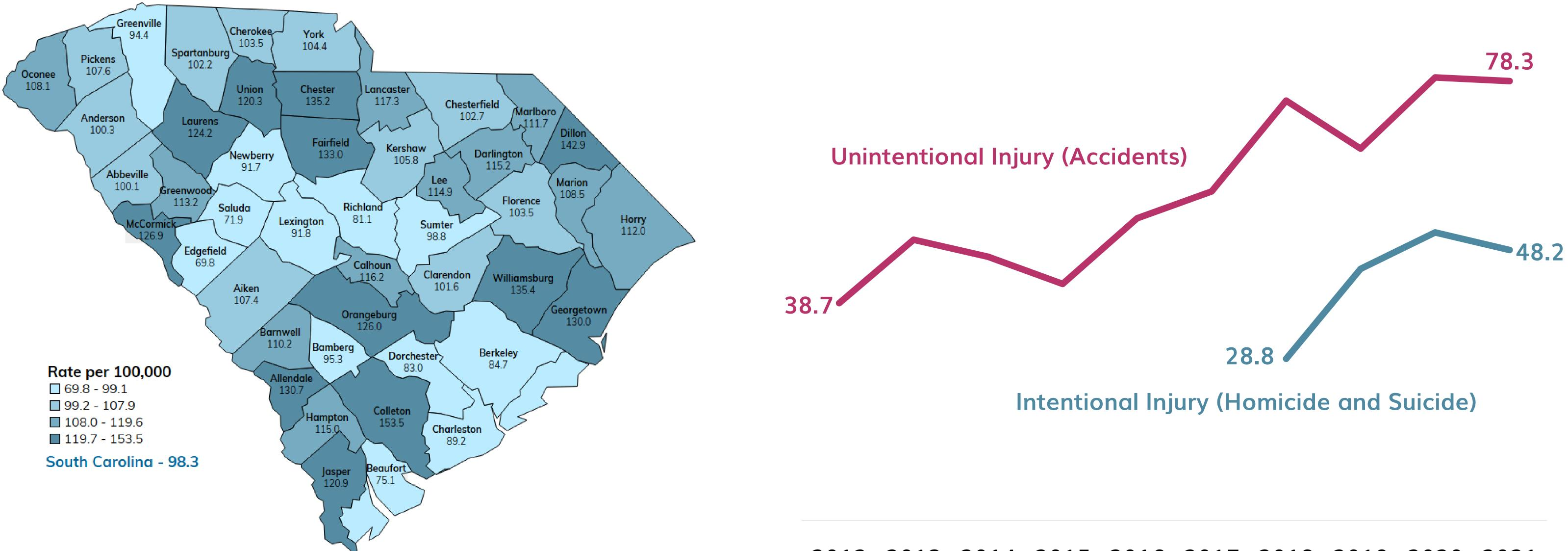
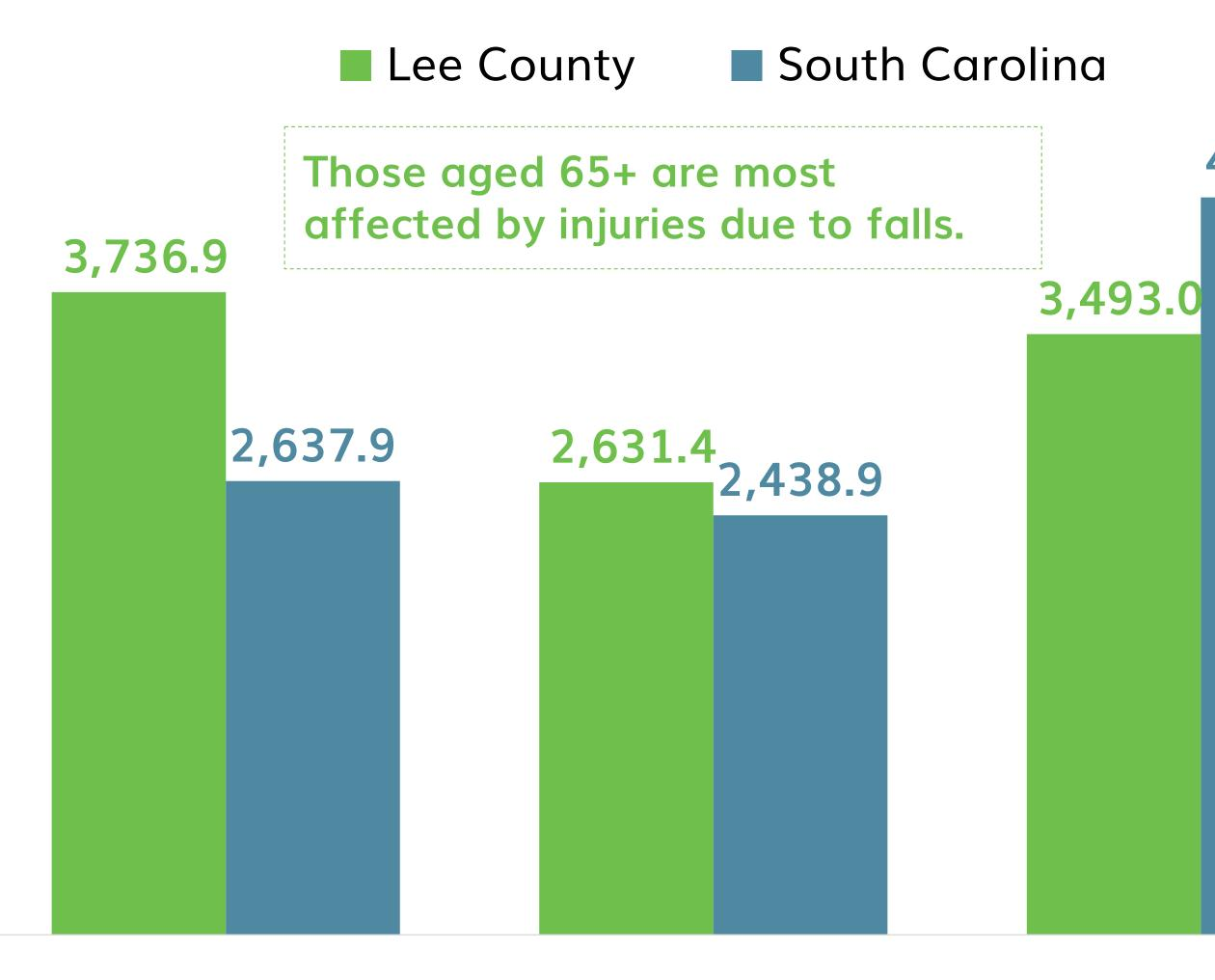


Overall Injury Deaths, by County Rate per 100,000 population



Source: SC DHEC Vital Statistics, 2017-2021. Source: SC DHEC Vital Statistics. Note: 3-year rolling average. Values not shown are suppressed due to an average between 1-4. Population for year 2021 based on Notes: Age-adjusted. Population for year 2021 based on single-race estimates and for years prior based on bridge-race single-race estimates and for years prior based on bridge-race estimates. estimates.

Fall-Related Emergency Department Visits, by Race Rate per 100,000 population



White

Black

Source: SC RFA ED Visits and Inpatient Discharges, 2017-2021. Source: SC RFA ED Visits and Inpatient Discharges, 2017-2021. Note: Includes cases subsequently admitted to the inpatient setting from the ED and cases coded as an initial Note: Includes cases subsequently admitted to the inpatient setting from the ED and cases coded as an initial encounter for encounter for injury. Population for year 2021 based on single-race estimates and for years prior based on bridge-race injury. Population for year 2021 based on single-race estimates and for years prior based on bridge-race estimates. estimates.



Overall Injury Deaths in Lee County, by Intent Rate per 100,000 population

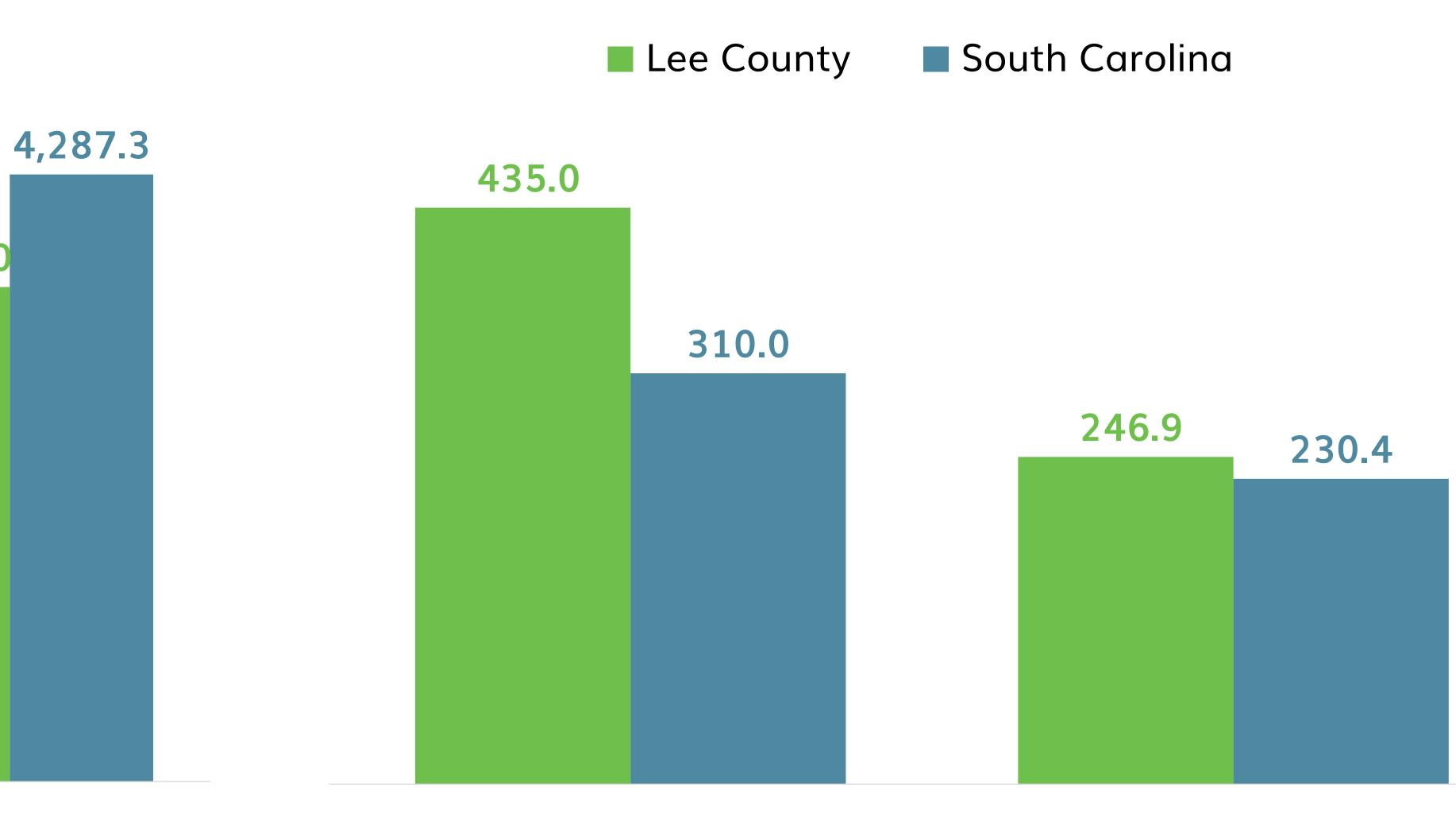
2012 2013 2014 2015 2016 2017 2018 2019 2020 2021

Unintentional Injury

Traumatic Brain Injury-Related Emergency Department Visits, by Sex

Male

Rate per 100,000 population



Other

Lee County

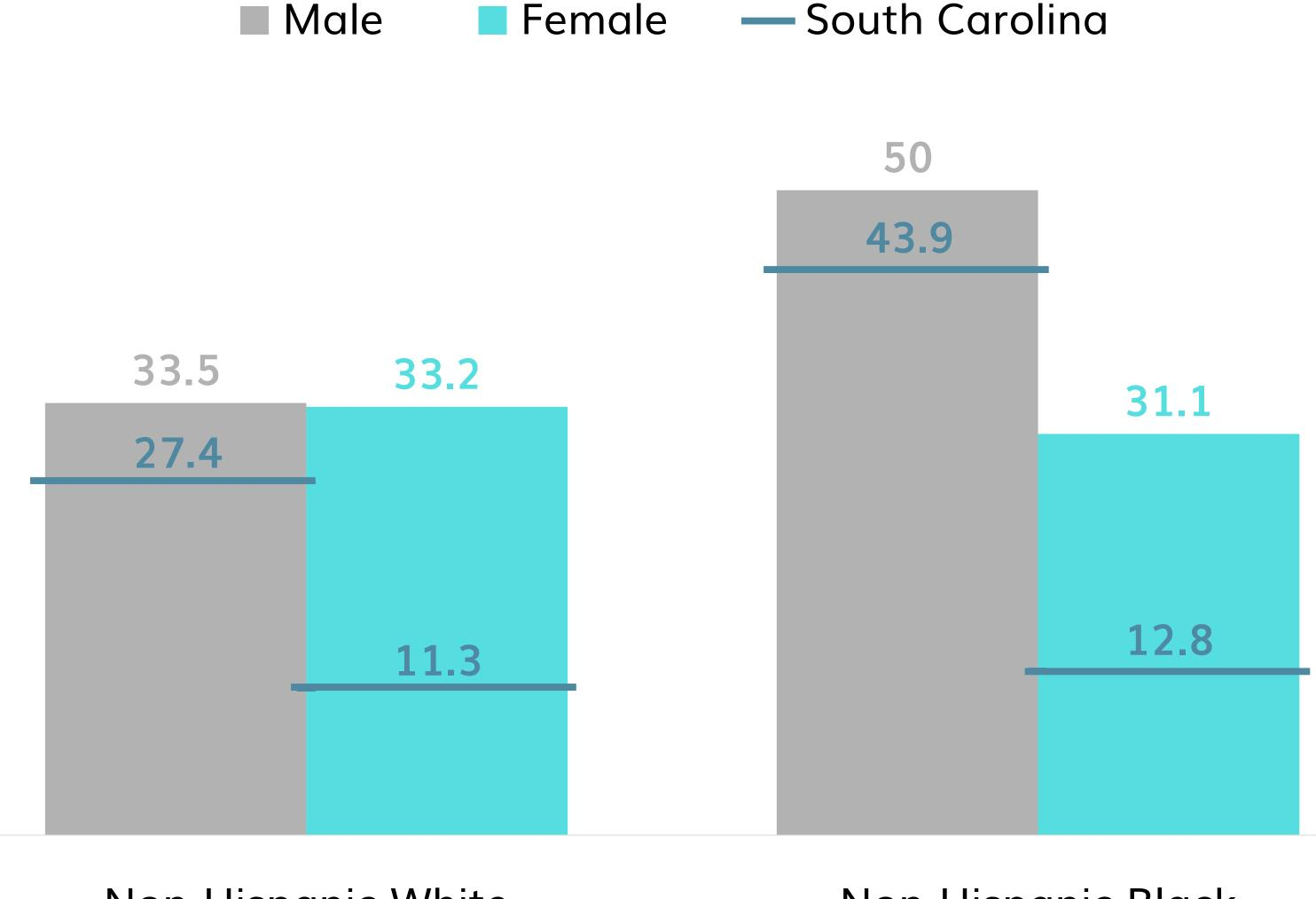
Leading Cause of Injury Deaths in Lee County, by Age Group

Age Group	Leading Cause of Injury Death	Number of Total Deaths Due to Injury
0-17 Years	Motor vehicle crashes	<5
18-24 Years	Homicide	10
25-34 Years	Homicide	6
35-44 Years	Motor vehicle crashes	5
45-54 Years	Motor vehicle crashes	5
55-64 Years	Motor vehicle crashes	8
65-74 Years	Motor vehicle crashes	<5
75+	Other and unspecified non-transport accidents and their sequelae	<5
All Ages	Motor vehicle crashes	32
Source: SC DHEC Vital Statistics, 2017-2021.		

Source: SC DHEC VILAI STATISTICS, 2017-2021

Motor Vehicle Deaths in Lee County, by Sex and Race Rate per 100,000 population

Female



Non-Hispanic White

Source: SC DHEC Vital Statistics, 2017-2021. estimates.



Non-Hispanic Black

Note: Age-adjusted. Population for year 2021 based on single-race estimates and for years prior based on bridge-race